

Herbivore fish diversity patterns in an Indonesian outer island

^{1,2}Risandi Dwirama Putra, ³Tri Apriadi, ⁴Ginanjar Pratama, ^{5,6}Ani Suryanti

¹ Marine Science Department, Faculty of Marine Science and Fisheries, Raja Ali Haji Maritime University, Senggarang, Tanjungpinang, Indonesia; ² Naval Architecture Department, Faculty of Engineering, Raja Ali Haji Maritime University, Senggarang, Tanjungpinang, Indonesia; ³ Aquatic Resources Management Department, Faculty of Marine Science and Fisheries, Raja Ali Haji Maritime University, Senggarang, Tanjungpinang, Indonesia; ⁴ Fisheries Department, Faculty of Agriculture, University of Sultan Ageng Tirtayasa, Serang, Banten, Indonesia; ⁵ Socio-Economic Department, Faculty of Marine Science and Fisheries, Raja Ali Haji Maritime University, Senggarang, Tanjungpinang, Indonesia; ⁶ Environmental Science Department, Faculty of Marine Science and Fisheries, Raja Ali Haji Maritime University, Senggarang, Tanjungpinang, Indonesia; ⁶ Environmental Science Department, Faculty of Marine Science and Fisheries, Raja Ali Haji Maritime University, Senggarang, Indonesia. Corresponding author: A. Suryanti, yanti.ajb@umrah.ac.id

Abstract. Coral reefs are highly productive communities and the most complex ecosystems in the seas, being also ecosystems with fish communities with the highest degree of diversity. The present study aimed to measure the species richness and total herbivore biomass using Underwater Visual Census with number of individuals encountered within 2.5 m on either side of a 75-m transect laid down. Within each habitat species were counted, length of each herbivore fish species that counted on seventeen reefs sites was considered. Free-ranging herbivores of interest in study were fishes in the family Acanthuridae (Surgeonfish), Scaridae (parrotfishes), and Siganidae (Rabbitfishes). Fourthy one herbivore fish species were found; Scaridae (25 species), Siganidae (10 species) and Acanthuridae (6 species). The location of RS15 in Penagi, East Natuna showed the highest abundance and biomass of herbivorous fish. The environmental condition in Natuna Island has good condition with the less of ecological stresses although in several site (at the western Natuna) destructive fishing have been reported. **Key Words**: Acanthuridae, coral reef, Natuna, Scaridae, Siganidae.

Introduction. Coral reefs are highly productive communities and the most complex ecosystems in the seas as fish communities reach their highest degree of diversity in these ecosystems, and differ enormously within and between reefs in the same area and between geographic regions (Harmelin-Vivien 2002). Coral reefs are one of the most highly productive marine ecosystem, with a strong connection between herbivores and the algal production (Marshell & Mumby 2015) and play a critical role in preventing phase shifts to algae but their ability to remove the algae may be limited (Bellwood et al 2006). Pérez-Matus & Shima (2010) revealed strong behaviorally mediated linkages between the abundance of reef fishes and the composition of vegetative structure in ecosystem dominated by algae. The high abundance of algae is caused by reduced number of herbivorous fish.

Degradation and mortality of corals was increasing worldwide and expected to have significant effects on coral reef fish (Yahya et al 2011). The great diversity of coral reef fish communities is being disturbed by the continuing destruction of coral reefs. The high pressure on coral reefs was not only occurring on mainland but also affects the outer small islands of Indonesia in South China Sea region. Almost 12% of over 3,365 fish species are recorded in the South China Sea (Adrim et al 2004; Randall & Lim 2000) and one of them on Outer Island - Natuna Island. As an important component of the shallow coastal environment, marine fish can support global fisheries and also maintain ecosystem functions (Pratchett et al 2011). Two of the most fundamental properties to

maintaining ecosystem function part of an ecological community are the species richness it contains and the total biomass of those species (Fox 2004).

Herbivorous fishes play a significant role in the prevention of coral smothering and aiding in their resilience (Gowri et al 2016). Corals also rely on intense feeding by herbivorous fishes to remove seaweeds that can overgrow and kill corals (Burkepile et al 2013). Grazing by topical herbivores contribute to maintaining resilient coral reefs; marine reserves are critical in conserving herbivores and the functional role they provide (Ferguson et al 2016) which proves that herbivore fish have important role to maintain the ecosystem good balancing in order to prevent coral death. Herbivore fish abundance was the main factor influencing fish community structure, because there is a negative relationship between algae and herbivore fish biomass and species richness (Campbell & Pardede 2006).

Multiple researchers have conducted research on the abundance, total biomass and diversity of herbivorous fish. Herbivorous fishes have certain characteristics that caused abundance, biomass and diversity is different on each location and there are several variations in abundance within the herbivore fishes. Also Chabanet et al (2012) found that the abundance of herbivorous fish depends on the time and type of fish considered. A previous study of Mallet et al (2016) showed that Acanthuridae were more numerous during the morning, whereas Scaridae were more abundant at sunrise and sunset. A significant habitat variation relative abundance has found for two major groups of herbivorous fishes, with Acanthuridae fishes predominant in shallow habitats and Scaridae fishes more dense in deeper habitat and high relief reefs than in low relief or patch reefs (Paddack & Cowen 2006).

Differences in physical and biological aspect can affect abundance, species richness and biomass of marine fishes in reef. There was another factor that could affect the abundance, biomass and diversity of marine fish that was fishing. Changes in abundance, species composition and behavior of target species can be caused by fishing activities which in turn can change the aquatic ecosystem (Januchowski-Hartley et al 2015). These conditions imply that increased fishing pressure in an area would increase fish vigilance and could reduce the value of some ecosystem functions in small marine reserves.

Coral reefs has the highest biodiversity, are among, yet most threatened ecosystems on the planet (Burkepile & Hay 2010) and have an impact on coral-reef fish. Worldwide, about 31% of coral-reef fishes are now considered critically endangered and 24% threatened (Hixon 2001). Biodiversity of marine fishes is high and about 32,000 species, with the highest rate living in marine environments (Safina & Duckworth 2013) and about 4500 fish species inhabit coral reefs globally. Populations of reef fish are threatened due to habitat degradation and overfishing and there are indications that species are endangered (Hixon 2015). Within the Outer Island, there are strong gradations in species richness that permit comparisons of faunas of differing diversity within a biogeographic region (Bellwood & Wainwright 2002) and the most important factor can degrade reefs because process such as overfishing of herbivores fishes (Burkepile et al 2013) and lack of controlling from government and Corporate Social Responsibility (CSR). From above factors the circumstances, coral reef ecosystems can be determined by observe the structure of herbivorous fish population in an outer region.

The main objective of the present study is to determine herbivore fish abundance, biomass and diversity patterns at an Outer Island.

Material and Method

Study sites and specimen collection. The study area was located at Natuna Island. Data Sampling was conducted on seventeen reefs sites (RS01 – RS17) on Tiga Island, Sedanau, Selat Lampa, Penagi, Sepempang, Kelanga, Tanjung Buton and Kelarik (Table 1). The present study used Underwater Visual Census Method with an observation area of 350 m² developed by English et al (1997) with number of individuals encountered within 2.5 m on either side of a 75-m transect laid down. Within each habitat were counted species and length of each herbivore fish species considered. The large, free-ranging herbivores of interest in study were fishes in the family Acanthuridae (Surgeonfish),

Scaridae (parrotfishes), and Siganidae (Rabbit fishes) based on Guide to Monitoring Coral Reef Health by Giyanto et al (2014).

Table 1

Site	Region	Cardinal location	Latitude	Longitude	Sample area
HB.1	Sedanau	West (W)	108.00321	3.78984	350 m ²
HB.2	Pulau Tiga	South (S)	108.07323	3.68760	350 m ²
HB.3	Pulau Tiga	South (S)	108.07261	3.63147	350 m ²
HB.4	Pulau Tiga	South (S)	108.07939	3.57879	350 m ²
HB.5	Selat Lampa	South (S)	108.10630	3.67291	350 m ²
HB.6	Penagi	East (E)	108.43320	3.87179	350 m ²
HB.7	Sepempang	East (E)	108.37560	3.99171	350 m ²
HB.8	Sepempang	East (E)	108.35718	4.00281	350 m ²
HB.9	Kelanga	East (E)	108.30705	4.05990	350 m ²
HB.10	Tanjung Buton	North (N)	108,22983	4.22471	350 m ²
HB.11	Kelarik	West (W)	108.15382	4.16541	350 m ²
HB.12	Kelarik	West (W)	108.08387	4.11754	350 m ²
HB.13	Kelarik	West (W)	108.0258	4.06018	350 m ²
HB.14	Kelanga	East (E)	108.3367	4.04131	350 m ²
HB.15	Penagi	East (E)	108.4243	3.90435	350 m ²
HB.16	Sedanau	West (Ŵ)	108.0441	3.79323	350 m ²
HB.17	Selat Lampa	South (S)	108.0884	3.73033	350 m ²

The coordinates for the study area on Natuna Island, Indonesia

Identification. The recorded herbivore fish were identified according to Allen & Erdmann (2012), Allen et al (2009), and Kuiter & Tonozuka (2001). Beside abundance, the length of each herbivore fish was determined. Total length of each herbivore fish were measured in centimeters and their corresponding weight were recorded in grams (Akel & Philpis 2014).

W=a x L^b

Where W = weight of fish in grams, and a and b are constants estimated by the least square method, L = Total Length of each herbivore fish recorded. The coefficients for the a and b values were obtained from the fishbase.org website. The value of weight of herbivore fish W is required to conduct biomass based analysis (Froese & Paully 2014).

$$B = \frac{W \text{ total weight of each species (gram)}}{\text{Area transect (350 m}^2)}$$

Biodiversity is currently a key indicator of an ecosystem's health. The species diversity was evaluated using the Shannon diversity index (H') (Shannon & Weaver 1963).

$$\mathbf{H}' = -\sum_{1}^{S} \left(\frac{\mathbf{n}_{1}}{\mathbf{N}}\right) \ln \left(\frac{\mathbf{n}_{1}}{\mathbf{N}}\right)$$

Where n is the total number of certain species, N is the total number of all species and S is the number of different species. Shannon diversity index (H') commonly was used to characterize species' diversity in a community, which accounts for the abundance of the species present. H' value increase with increasing number of species (Akel & Philpis 2014).

Results. The total composition of herbivore fish species recorded during research is presented in Table 2. In total 41 species have been recorded. Scaridae family with 25 species which derives from three genera: Cetoscarus, Chlorurus and Scarus, Acanthuridae family with 6 species with 4 genera: Acanthurus, Chetenochaetus, Naso and Zebrasoma whereas Siganidae family with 10 species which derived from a single

genera, namely Siganus. The total number of herbivorous fish that recorded was 2008 ind. 350 m⁻² with the highest abundance in RS 15 at Penagi (East Natuna) with 390 ind. 350 m⁻². Whereas the lowest density of herbivorous fish was found in RS 13 at Kelarik (West Natuna) with only 2 ind. 350 m⁻².

Herbivore species abundance and distribution

Table 2

Species	Code	Density (Transect)	Density (ind ha ⁻¹)	%
Cetoscarus bicolor	SC01	16	457	0.8
Chlorurus capistratoides	SC02	8	229	0.4
Chlorurus spilurus	SC03	20	571	1
Chlorurus blekerri	SC04	78	2229	3.88
Chlorurus bowersi	SC05	43	1229	2.14
Chlorurus sordidus	SC06	322	9200	16.04
Chlorurus michrohinos	SC07	17	486	0.85
Scarus schlegeli	SC08	11	314	0.55
Scarus dimidiatus	SC09	30	857	1.49
Scarus forsteni	SC10	11	314	0.55
Scarus frenatus	SC11	17	486	0.85
Scarus fuscocaudalis	SC12	1	29	0.05
Scarus ghobban	SC13	25	714	1.25
Scarus globiceps	SC14	45	1286	2.24
Scarus hypselopterus	SC15	180	5143	8.96
Scarus niger	SC16	178	5086	8.86
Scarus oviceps	SC17	43	1229	2.14
Scarus psittacus	SC18	4	114	0.2
, Scarus prasiognathos	SC19	6	171	0.3
Scarus quoyi	SC20	190	5429	9.46
Scarus rivulatus	SC21	214	6114	10.66
Scarus rubroviolaceus	SC22	3	86	0.15
Scarus spinus	SC23	57	1629	2.84
Scarus scaber	SC24	1	29	0.05
Scarus xanthopleura	SC25	13	371	0.65
Acanthurus lineatus	AC01	20	571	1
Acanthurus triostegus	AC02	12	343	0.6
Acanthurus nigrofuscus	AC03	36	1029	1.79
Ctenochaetus striatus	AC04	5	143	0.25
Naso lituratus	AC05	25	714	1.25
Zebrasoma scopas	AC06	7	200	0.35
Siganus corallinus	SG01	23	657	1.15
Siganus argenteus	SG02	6	171	0.3
Siganus doliatus	SG03	1	29	0.05
Siganus guttatus	SG04	14	400	0.7
Siganus punctatissiumus	SG05	3	86	0.15
Siganus puellus	SG06	6	171	0.3
Siganus spinus	SG07	3	86	0.15
Siganus canaliculatus	SG08	1	29	0.05
Siganus virgatus	SG09	276	7886	13.75
Siganus vulpinus	SG10	37	1057	1.84
Total	-	2008	57371	100

Distribution pattern and abundance of herbivore fish in Natuna Island. Considering seventeen sites, the results showed that the highest abundance of herbivore fish in Natuna Island was dominated by Scaridae family regardless of site (North, South, East and West Natuna Island) (Figure 1). The result concerning the distribution pattern of herbivorous fish (Scaridae, Siganidae and Acanthuridae) shows the highest abundance was found site in eastern Natuna waters. Distribution pattern of abundance for Scaridae family showed dominancy in the east Natuna on site RS15 (9571 ind ha⁻¹) at Penag, whereas the lowest abundance was recorded on site RS13 (57 ind ha⁻¹) at Kelarik, West Natuna. The highest abundance for Siganidae family (Rabbitfishes) was found on Site RS7 (3314 ind ha⁻¹) at Sepempang, located in east Natuna, whereas there were three sites were Siganidae was not found, RS3, RS13, and RS16 respectively. The highest distribution abundance of Acanthuridae was recorded on site RS15 (886 ind ha⁻¹) whereas there were seven sites with no Siganidae occurrence, RS1, RS8, RS9, RS12, RS13, RS16 and RS17 respectively.

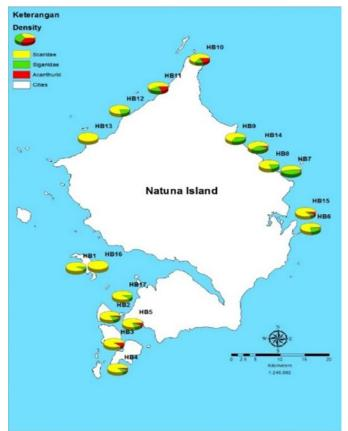


Figure 1. Map of abundance distribution of herbivorous fish in Natuna Island. Comparative abundance of herbivorous fish family (Scaridae, Siganidae and Acanthuridae).

Cluster analysis of herbivore fish In Natuna Island. There were five groups based on cluster dendogram of herbivore fish abundance (Figure 2). Three sites have become separated clusters: RS15, RS2, and RS7, which has the highest total abundance, respectively. Two other clusters were combination of several sites, which have the total abundance as similar as the other site in the same cluster: moderate abundance (RS4, RS6, RS12, RS14, RS8, and RS10) and low abundance (RS13, RS16, RS11, RS3, RS9, RS5, RS1, and RS17). Based on location, low abundance was located in the western part of the Natuna Island, whereas moderate and high abundance in the eastern region.

There were several groups of herbivore fish abundance and biomass based on species (Figure 3). Each family (Scaridae, Acanthuridae, and Siganidae) of herbivore fish were not grouping in special cluster. Generally, every cluster consisted of species combination. *C. sordidus* (SC06) and *S. virgatus* (SG06) were the highest Approximately Unbiased *p-value* and Bootstrap Probability value (AU/BP), respectively. This corresponded to the total amount of both of species, but this pattern was not applied for all fishes. It was indicated that the schooling of *C. sordidus* (SC06) and *S. virgatus* (SG06) has a higher biomass and uniform body size.

Cluster Dendrogram

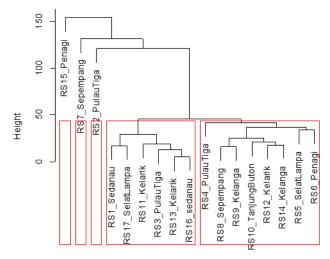


Figure 2. Cluster dendrogram of site research sampling of herbivore fish on Natuna Island.

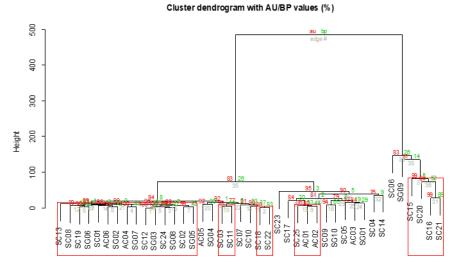


Figure 3. Cluster dendrogram with Approximately Unbiased *p-value* and Bootstrap Probability value (AU/BP) of herbivore fish on Natuna Island.

Species rank of herbivore fish In Natuna Island. Species ranking of the highest total abundance of herbivore fish recorded were represented by the species *C. sordidus* (SC06) (16.04%) Scaridae family, followed by species *S. virgatus* (SG06) (13.75%) Siganidae family, *S. rivulatus* (SC21) (10.66%), *S. quoyi* (SC20) (9.46%), *S. hypselopters* (SC15) (8.96%), *S. niger* (SC16) (8.86%), *C. bleekeri* (SC04) (3.88%), *S. spinus* (SC23) (2.84%), *C. bowersi* (SC05) (2.14%), *S. oviceps* (SC17) (2.14%), *S. vulpinus* (SG10) (1.84%), *A. nigofuscus* (AC03) (1.79%), *S. dimidiatus* (SC09) (1.49%), *S. ghobban* (SC13) (1.25%), *N. lituratus* (AC05) (1.25%) and *S. corralinus* (SG01) (1.15%). Twenty-two species were represented by less than 1%. Herbivorous fish species abundance and rank found at Natuna Island is presented in Figure 4.

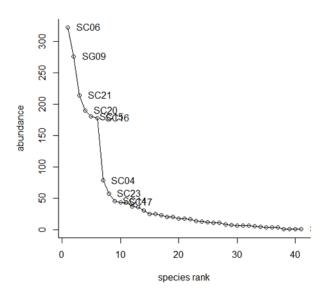


Figure 4. Species rank diagram of herbivore fish on Natuna Island.

Component analysis of herbivore fish in Natuna Island. The species which had low abundance (<70 ind) were grouped in the center of PCA graphic (Figure 5), whereas the highest abundance was scattered, namely *C. sordidus* (SC06), *S. virgatus* (SG06), *S. rivulatus* (SC21), *S. quoyi* (SC20), *S. hypselopters* (SC15), *S. niger* (SC16), and *C. bleekeri* (SC04) (3.88%). According to sites, the CA (Corresponding Analysis) showed the *S. virgatus* (SG09) was more dominant in Sepempang location (RS7), while *S. quoyi* (SC20) was dominant in Pulau Tiga. The results of CA analysis also showed that several fish species from the Siganidae family were mostly found in Klarik (RS13), including *S. guttatus* (SC04), *S. canaliculatus* (SC08) and *S. corallinus* (01).

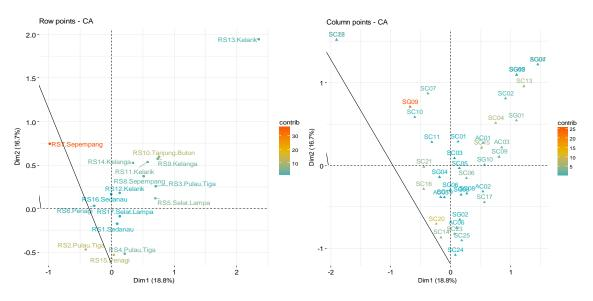


Figure 5. Species rank diagram of herbivore fish on Natuna Island.

Discussion. During the present study, differences in abundance and richness of herbivore fish family (Scaridae, Acanthuridae and Siganidae) were significant (Figure 6) and these differences are reflected in relative importance of certain distribution pattern from significant habitat variation and abundance on each site. One Way Anova analysis of density from herbivore fish (Scaridae, Acanthuridae and Siganidae) shown high mean of herbivore fish 1,124.94 ind ha⁻¹ where herbivore fish abundance were higher on Scaridae family, with a mean density of 2,577 ind ha⁻¹ followed by Siganidae family with a mean density of 621.8 ind ha⁻¹. The difference in contrast coefficients used in plotting the

family from herbivore fish for Scaridae 1,451.54, Siganidae -503.08 whereas Acanthuridae -948.46 (d.f. between = 2; d.f. within = 48) were significant (P<0.005).

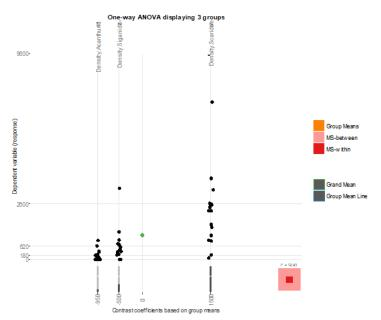


Figure 6. One Way Anova displaying 3 group of herbivore fish density (Scaridae, Acanthuridae and Siganidae).

Globally the coral reefs are in decline, due to the fact that some reefs undergoing phase shifts from coral-dominance to degraded states dominated by large fleshy algal (Hoey & Bellwood 2011). Reefs with intact herbivore communities appear to be able to compensate for this increased algal abundance, maintaining the algal communities in a cropped state (Arthur et al 2006). The major threats concerning the sustainability of coral reef are sedimentation, chemical pollution, sewage, temperature stress, coral bleaching, coral disease, toxic waste, destructive fishing practices, crown-of-thorn starfish (Richmond 1993). These factors have a significant effect upon herbivorous fish abundance, biomass and diversity.

In the present study, the most common herbivorous fish were found in Natuna Island (Scaridae family (Parrotfish)) (Figure 1). Parrotfishes are reef-dwellers and are widely distributed in all tropical oceans (Liao et al 2004) including Natuna Island. Fish found at Natuna Island, around reefs in shallow water areas, mostly, were Parrotfish species *C. bicolor* (SC01), *C. capistratoides* (SC02), *C. spilurus* (SC03), *C. bleekeri* (SC04), *C. bowersi* (SC05), *C. sordidus* (SC06), *S. dimidiatus* (SC09), *S. frenatus* (SC11), *S. ghobban* (SC13), *S. globiceps* (SC14), *S. hypselopterus* (SC15), *S. oviceps* (SC17), *S. quoyi* (SC20), *S. rivulatus* (SC21) and *S. spinus* (SC2); in wtare with depth less than 18 meters.

C. sordidus (Forsskål) (SC06) was the most dominant herbivore fish species in Natuna Island (Figure 4) and the most abundant species on both the flat and slope reefs (Alwanya et al 2009); the characteristics of the species is that form conspecific or multispecies schools and occasionally solitary or in large (higher than 25 individuals) schools (Bellwood & Choat 1989). *C. sordidus* (SC06) was a herbivorous fish that have a wide range of mobility. Juveniles are particularly abundant in lagoon, found in pomacentridae territories particularly those with rich algal abundance and recorded over all substratum types in all reef habitats from 1-14 m whereas abundant on mid and outer shelf reefs. (Bellwood 1986) suggested that *C. sordidus* (SC06) migrate from lagoon during late juvenile phase. Apart from Scaridae, *S. virgatus* SG06 from Siganidae also was found in Natuna with multiple schooling (Gundermann et al 1983). During observations *S. virgatus* (SG06) frequently was found schooling together with parrotfishes. The tendency to constantly stay in groups facilitated this fish to be easily recognized and always was found in the flat reef. Most of *S. virgatus* SG06 was

constantly found in groups with uniform body size. Often found in Natuna Island, *S. virgatus* (SG06) is an endemic species of the western Indian Ocean (Woodland 1979).

Acanthurus was the lowest abundant fish in Natuna (Figure 5). Low abundance of this fish was due to the fact that the observations, mostly, were conducted on the reef slope and in late morning. Acanthuridae were more abundant during the morning and predominant in shallow habitats (Mallet et al 2016). The higher abundance of herbivorous fish in the East Natuna (Figure 4) was represented by C. sordidus (SC06), S. virgatus (SG09), S. rivulatus (SC21) and S. quoyi (SC20) frequently appearing in multispecies schools. Although some species of Scaridae were found in juvenile fish schooling (Lopez et al 2013) e.g. C. sordidus (SC06), S. rivulatus (SC21) and S. hypselopterus (SC15) but S. quoyi (SC20) species was found highly abundant adult schooling. The phenomenon is very interesting that species of this family was not schooling at juvenile stage. Some herbivorous fish schooling to spawning and some of herbivore fish join schools and move off open areas to feed (Bellwood & Choat 1989). S. quoyi SC20 as individuals are highly mobile, having either large home ranges or seminomadic behavior on inshore reefs although juveniles are most abundant on flat reefs. In the present study was found that schooling of herbivorous fish in East Natuna indicates a positive effect on coral reefs in Natuna Island. The result of our research is in accordance with previous research of (Barclay 2009) who stated that the presence of fish schooling in seawater shows good conditions for the health of coral reefs. Grazing by large number of herbivorous fish indicates that herbivorous fish can respond to raised algal production and cover by raising their feeding rates and thus keeping algae in a pruned state (Williams et al 2001) may be critical for reef system resilience by maintaining low algal cover required for coral re-colonization and growth (Birkeland 1977).

In addition, there were several species of herbivorous fish which was found in the deeper reefs as *S. niger* SC16, *S. frenatus* SC11, *S. forsteni* SC10, *S. schelegeli* SC08, *C. michrohinos* SC07, *S. rubroviolaceus* SC22, *C. sordidus* SC06 and *S. guttatus* SG04. The existence of herbivorous fish in depth waters is very influential on the population of herbivorous fish existing; deeper the waters decreases biodiversity. Most of herbivores fish consuming algae on coral because algae can grow if it gets adequate sunlight for photosynthesis activity that going to occur very quickly and provide food for metabolism and growth. Therefore, common herbivorous fish has a distribution pattern around the reefs, which prefer shallow waters. The presence of several species of herbivorous fish found in the deeper reef indicated the waters on Natuna Island were still excellent with a level of visibility which could help reef growth becomes more intense and the growth of algae as the main food of herbivorous fish could reach the deeper reef, thus herbivore fish would be more diverse.

Corresponding Analysis on RS13 (Figure 5) site on Kelarik area in the west Natuna showed significant differences in herbivore fish abundance comparing to other observation sites and only found 2 ind 350 m⁻² of *S. ghobban* SC13. The abundance of herbivorous fish on this site was very low, due to the fact that there was rubble almost all over the reef, because in these areas the practice of catching fish by blast fishing was operated. Destructive fishing with explosives is an illegal practice to stun or kill groups of fish that are easily collected and is a threat that can directly destroy coral reefs (Fox & Caldwell 2006).

The direct destructive effect on fish, especially on herbivore fishes that inhabit a reef is because this impact not only affect (kill) the preferred size and species, but commercially unattractive organism, species and size classes (juvenile) fall victim to the explosion as well (Soede et al 2000). In addition, there are several areas in the western Natuna at site RS1 and RS16 at West Natuna where was found that local communities apply toxic potassium cyanide and sodium cyanide. These toxins can reduce the productivity of herbivore fish and threatens the availability of herbivorous fish species in the future. Many adverse effects on herbivore fish eggs, fry and adult fish was reported such as reduced growth, impaired swimming performance, increased metabolism, inhibition of reproduction due to alteration of lipid metabolism (Rubec 1986), damage of reproductive organs (Ruby et al 1979), reduction of hatching success and survival of fish (Cheng & Ruby 1981). Multiple observation sites located in West Natuna showed that

these waters have visible turbidity caused by the influence of a high suspended sedimentation in the reef and its impact on coral reefs ecosystem is evident. The suspended sedimentation load has effect on light blockage. When the light intensity falls below some limiting value, many reef building organism die after a period of time (Roy & Smith 1971).

The highest biomass of herbivorous fish (Scaridae, Siganidae and Acanthuridae) on Natuna Island generally was dominated by Scaridae, site RS15 (997,817.83 g ha⁻¹) in Penagi. The highest biomass of Siganidae was in site RS2 (171,834.89 g ha⁻¹) in Tiga Island whereas the highest Acanthuridae biomass was found on site RS2 (119,144.42 g ha⁻¹) in Tiga Island (Figure 7).

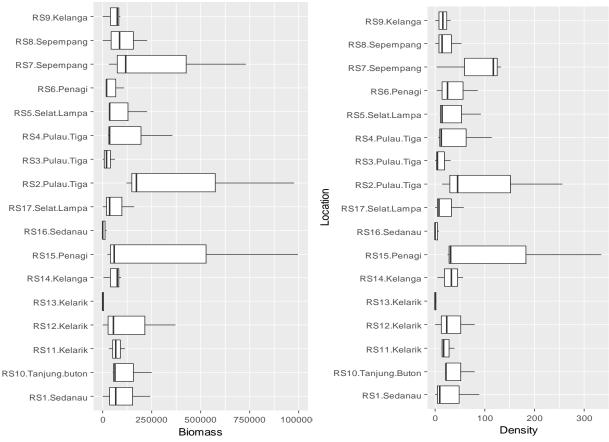


Figure 7. Boxplot density and biomass of herbivore fish (Scaridae, Siganidae and Acanthuridae) for each site monitored.

The most interesting incidence of the parrotfish fish on Natuna Island was of the type of grazers divided into two groups: excavators and scrapers. The excavator group has a strong jaw that can dig the substrate and leave a bite mark on the substrate, while the scraper does not have strong jaws and do not leave bite marks on the substrate. The group consisted of excavators were from Chlorurus, Bolbometopon, Cetoscarus, and *Sparisoma viride*, while the scraper consisted of Scarus and Hipposcarus (Bellwood 1994). The most parrotfish found on Natuna Island as scraper belonged to the Scarus genera. Scrapers of Scarus have important effect in marine bio erosion and has ecological value as grazers on dead corals alga, because arecapable of controlling the growth of algal which competing the living coral.

The values of ecological indices (Figure 8) shown that Shannon diversity indices of Scaridae, Siganidae, and Acanthuridae were 2.92, 2.58, and 2.27, respectively. Evenness indices of Scaridae, Siganidae, and Acanthuridae were 0.8732, 0.8707, and 0.8589, respectively.

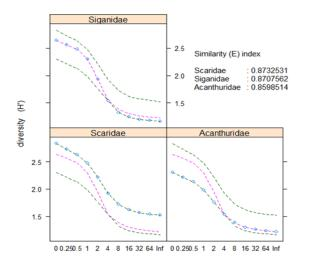


Figure 8. Boxplot density and biomass of herbivore fish (Scaridae, Siganidae and Acanthuridae) for each site observed.

Conclusions. Free-ranging herbivores fish of interest in the present study were individuals from the Acanthuridae (Surgeonfish), Scaridae (parrotfishes), and Siganidae (Rabbitfishes) family with 41 species, Scaridae (25 Species), Siganidae (10 Species) and Acanthuridae (6 species). Penagi (RS15) in eastern Natuna was the location with the highest herbivorous fish abundance and biomass. The environmental conditions in Natuna Island have revealed good conditions with the lowest ecological stresses, although in several sites (at the western Natuna) destructive fishing practices were observed.

Acknowledgements. The authors would like to thank Prof. Dr. Syakti, A.D. for lecturing the manuscript and for the provided suggestions. We also thank to (COREMAP – CTI – LIPI) Indonesia for providing opportunities in conducting research activities and to the anonymous reviewers for their time and constructive comments.

References

- Adrim M., Chen I.-S., Chen Z. P., Lim K. K. P., Tan H. H., Yusof Y., Jafar Z., 2004 Marine fishes recorded from the Anambas and Natuna Islands, South China Sea. The Raffles Bulletin of Zoology 11:117-130.
- Akel K. H. E., Philpis E. A., 2014 Fisheries and biodiversity of the beach seine catch from the Eastern Harbor, Alexandria, Egypt. The Egyptian Journal of Aquatic Research 40(1):79–91.
- Allen G. R., Steene R., Humann P., Deloach N., 2009 Reef fish identification, Tropical Pacific. New World Publication, Inc. El Cajon CA. 480 p.
- Allen G. R., Erdmann V. M., 2012 Reef fsh of the East Indies. Volume 1-3, Tropical Reef Research & Conservational International Indonesia.
- Alwanya M. A., Thaler E., Stchowitsch M., 2009 Parrotfish bioerosion on Egyptian Red Sea reefs. Journal of Experimental Marine Biology and Ecology 371:170–176.
- Arthur R., Done T. J., Marsh H., Harriott V., 2006 Local processes strongly influence postbleaching benthic recovery in the Lakshadweep Atolls. Coral Reefs 25:427–440.
- Barclay J. L., 2009 A survey of Scaridae on champagne marine reverse, dominica wi. Department of Wildlife and Fisheries Sciences. Texas A&M University, College site, TX 77840, 7 p.
- Bellwood D. R., 1986 The functional morphology, systematics and behavioural ecology of parrotfishes (Family Scaridae). PhD Dissertation, James Cook University of North Queensland, Australia, 489 p.

- Bellwood D. R., Choat H. J., 1989 A description of the juvenile phase colour patterns of 24 parrotfish species (Family Scaridae) from the Great Barrier Reef, Australia. Records of the Australian Museum 42(1):1-41.
- Bellwood D. R., 1994 A phylogenetic study of the parrotfishes famili Scaridae (Pisces: Labroidei), with a revision of genera. Department of Marine Biology, James Cook University of North Queensland, Townsville, Qld 4811, Australia, 86 p.
- Bellwood D. R., Hughes T. P., Hoey A. S., 2006 Sleeping functional group drives coralreef recovery. Current Biology 16:2434–2439.
- Bellwood D. R., Wainwright P. C., 2002 The history and biogeography of fishes on coral reefs. In: Coral reef fishes: dynamic and diversity in a complex ecosystem. Sale, Peter S. (eds), pp. 5-32, Elsevier, San Diego, CA, USA.
- Birkeland C., 1977 The importance of rate of biomass accumulation in early successional stages of benthic communities to survival of coral recruits. Proceedings of the Third International Coral Reef Symposium Rosenstiel School of Marine and Atmospheric Science University of Miami, Miami, Florida, U.S.A. 1:15–21.
- Burhannudin A. I., Budimawan Sahabuddin, 2014 The rabbit-fishes (Family Siganidae) from the coast of Sulawesi, Indonesia. International Journal of Plant, Animal and Environmental Sciences 4:95-102.
- Burkepile D. E., Hay M. E., 2010 Impact of herbivore identity on algal succession and coral growth on a Caribbean reef. PloS One 29;5(1):e8963. doi: 10.1371/journal. pone.0008963.
- Burkepile D. E., Allegeir J. E., Shantz A. A., Pritchard C. E., Lemoine N. P., Bhatti L. H., Layman C. A., 2013 Nutrient supply from fishes facilitates macroalgae and suppresses corals in a Caribbean coral reef ecosystem. Scientific Reports 3:1493. doi: 10.1038/srep01493.
- Campbell S. J., Pardede S. T., 2006 Reef fish structure and cascading effects in response to artisanal fishing pressure. Fisheries Research 79(1-2):75–83.
- Chabanet P., Loiseau N., Join J. L., Ponton D., 2012 Video Solo, an autonomous video system for high frequency monitoring of aquatic biota, applied to coral reef fishes in the Glorioso Islands (SWIO). Journal of Experimental Marine Biology and Ecology 430:10-16.
- Cheng S. K., Ruby S. M., 1981 Effects of pulse exposure to sublethal levels of hydrogen cyanide on reproduction of American flagfish. Archives of Environmental Contamination and Toxicology 10:105-116.
- English S., Wilkinson C., Baker V., 1997 Survey manual for tropical marine resource. Australian Institute of Marine Science 390 p.
- Ferguson A. M., Harvey E. S., Knott N. A., 2016 Herbivore abundance, site fidelity and grazing rates on temperate reefs inside and outside marine reserves. Journal of Experimental Marine Biology and Ecology 478:96-105.
- Froese R., Pauly D., 2014 Fish Base. World Web Electronics publication. www.fishbase.org, version (04/2014).
- Fox J. W., 2004 Effect of algal and herbivore diversity on the partitioning of biomass within and among trophic levels. Journal of Ecology 85:549-559.
- Fox H. E., Caldwell R. L., 2006 Recovery from blast fishing on coral reefs: A tale of two scales. Ecologycal Applications 16(5):1631-1635.
- Giyanto G., Manuputty A., Abrar M., Siringoringo R., Sasanti S., Wibowo K., Edrus I., Ucu A., Cappenberg H., Tuti Y., Zulfianita D., 2014 Panduan Monitoring Kesehatan Terumbu Karang. CRITC COREMAP CTI LIPI, 77 p.
- Gowri V. S., Pramiladevi I. R. R., Nammalwar P., 2016 Biodiversity of selected herbivorous coral reef fishes and their role in coral management, India. International Journal of Research and Scientific Innovation 3:94-100.
- Gundermann N., Popper D. M., Lichatowich T., 1983 Biology and life cycle of *Siganus vermiculatus* (Siganidae, Pisces). Pacific Science 37:165-180.
- Harmelin-Vivien M. L., 2002 Coral reef fishes. Dynamics and diversity in a complex ecosystem. Academic Press 12:265–274.
- Hixon M. A., 2001 Diversity, distribution, and conservation. Encyclopedia of Ocean Sciences, pp. 538–542.

Hixon M. A., 2015 Coral reef fishes. Encyclopedia of Ocean Sciences, pp. 655–659.

- Hoey A. S., Bellwood D. R., 2011 Suppression of herbivory by macroalgae density: A critical feedback on coral reefs. Ecology Letters 14(3):267-273.
- Januchowski-Hartley F. A., Graham N. A. J., Cinner J. E., Russ G. R., 2015 Local fishing influences coral reef fish behavior inside protected areas of the Indo-Pacific. Biological Conservation 182:8–12.
- Kuiter R. H., Tonozuka T., 2001 Indonesian reef fishes. Zoonetics, Seaford VIC 3198, Australia.
- Lopez U., Gautrais J., Couzin I. D., Theraulaz G., 2013 From behavioural analyses to models of collective motion in fish schools. Interface Focus 2(6):693–707.
- Liao Y. C., Chen L. S., Shao K. T., Chen I. S., 2004 A review of Parrotfish fishes (Perciformes: Scaridae) of Taiwan with descriptions of four new records and one doubtful species. Zoological Studies 43(3):519-536.
- Mallet D., Vigliola L., Wantiez L., Pelletier D., 2016 Diurnal temporal patterns of the diversity and the abundance of reef fishes in a branching coral patch in New Caledonia. Austral Ecology 41(7):733-744.
- Marshell A., Mumby P. J., 2015 The role of Surgeonfish (Acanthuridae) in maintaining algal turf biomass on coral reefs. Journal of Experimental Marine Biology and Ecology 473:152-160.
- Paddack M. J., Cowen R. K., 2006 Grazing pressure of herbivores coral reef fishes on low coral-cover reefs. Coral Reefs 25:461-472.
- Pérez-Matus A., Shima J. S., 2010 Disentangling the effects of macroalgae on the abundance of temperate reef fishes. Journal of Experimental Marine Biology and Ecology 388:1-10.
- Pratchett M. S., Hoey A. S., Wilson S. K., Messmer V., Graham N. A. J., 2011 Changes in biodiversity and functioning of reef fish assemblages following coral bleaching and coral loss. Diversity 3(3):424-452.
- Randall J. E., Lim K. K. P., 2000 A Checklist of the fishes of the South China Sea. The Raffles Bulletin of Zoology 8:569-667.
- Richmond R. H., 1993 Coral reefs: Present problems and future concerns resulting from anthropogenic disturbance. American Journal of Zoology 33:524-536.
- Roy J. K., Smith V. S., 1971 Sedimentation and coral reef development in turbid water: Fanning lagoon. Pacific Science 25:234-248.
- Rubec J. P., 1986 The effect of sodium cyanide on coral reefs and marine fish in the Philippines. The First Asian Fisheries Forum, Asian Fisheries Society, Manila, Philippines.
- Ruby S. M., Dixon D. G., Leduc G., 1979 Inhabitation of spermatogenesis in rainbow trout during chronic cyanide poison on marine fish. Archives of Environmental Contamination and Toxicology 7:78-91.
- Safina C., Duckworth A., 2013 Fish conservation. In: Encyclopedia of biodiversity. Second edition. Levin S. A. (ed), pp. 443–455, Academic Press.
- Shannon C. E., Weaver, 1963 The mathematical theory of communication. University of Illinois, Press Urbana, USA.
- Soede P. C., Cesar J. S. H., Pet S. J., 2000 Economic issues related to blast fishing on Indonesian coral reefs. Journal Pesisir Laut 3:33-40.
- Williams I. D., Polunin N. V. C., Hendrick V. J., 2001 Limits to grazing by herbivorous fishes and the impact of low coral cover on macroalgal abundance on a coral reef in Belize. Marine Ecology Progress Series 222:187–196.
- Woodland D. J., 1979 Rabbitfishes neglected in Australia are important food fish in tropical countries. Australian Fisheries 38:21-23.
- Yahya S. A. S., Gullström M., Öhman M. C., Jiddawi N. S., Andersson H., Mgaya Y. D., Lindahl U., 2011 Coral bleaching and habitat effects on colonization of reef fish assemblages: An experimental study. Estuarine, Coastal and Shelf Science 94:16-23.

Received: 23 September 2020. Accepted: 26 October 2020. Published online: 30 October 2020. Authors:

Risandi Dwirama Putra, Raja Ali Haji Maritime University, Faculty of Marine Science and Fisheries, Marine Science Department, Indonesia, Tanjungpinang, 29111 Senggarang, Jl. Politeknik; Raja Ali Haji Maritime University, Faculty of Engineering, Naval Architecture Department, Indonesia, Tanjungpinang, 29111 Senggarang, Jl. Politeknik, e-mail: risandi@umrah.ac.id

Tri Apriadi, Raja Ali Haji Maritime University, Faculty of Marine Science and Fisheries, Aquatic Resources Management Department, Indonesia, Tanjungpinang, 29111 Senggarang, Jl. Politeknik, e-mail: tri.apriadi@umrah.ac.id

Ginanjar Pratama, University of Sultan Ageng Tirtayasa, Faculty of Agriculture, Fisheries Department, Indonesia, 42124 Banten, Serang, Jl. Raya Jakarta Km. 04 Pakupatan, e-mail: ginanjarpratama@yahoo.com Ani Suryanti, Raja Ali Haji Maritime University, Faculty of Marine Science and Fisheries, Socio-Economic Department, Indonesia, Tanjungpinang, 29111 Senggarang, Jl. Politeknik; Raja Ali Haji Maritime University, Faculty of Marine Science and Fisheries, Environmental Science Department, Indonesia, Tanjungpinang, 29111Senggarang, Jl. Politeknik, e-mail: yanti.ajb@umrah.ac.id

This is an open-access article distributed under the terms of the Creative Commons Attribution License, which permits unrestricted use, distribution and reproduction in any medium, provided the original author and source are credited.

How to cite this article:

Putra R. D., Apriadi T., Pratama G., Suryanti A., 2020 Herbivore fish diversity patterns in an Indonesian outer island. AACL Bioflux 13(5):3236-3249.