## AACL BIOFLUX

Aquaculture, Aquarium, Conservation & Legislation International Journal of the Bioflux Society

## Effects of environmental factors on growth and mortality of raft cultivated mussel (*Mytilus galloprovincialis* L.) cultivated in lantern nets in Black Sea

M. Yesim Celik, Sedat Karayücel, İsmihan Karayücel

Department of Aquaculture, Faculty of Fisheries, University of Sinop, Turkey Corresponding author: M. Y. CELIK, yesimcelik@yahoo.com

**Abstract.** One-year old rope grown mussels (*Mytilus galloprovincialis* L.) were held in three experimental lantern nets in raft system outside of Sinop Harbour. Mortality and growth were monitored from May 2005 to May 2006. Water temperature, salinity, transparency and food availability (total particulate matter, particulate organic matter, particulate inorgnic matter and Chlorophyll-*a*) were also determined. The monthly specific growth rate (SGR%) ranged 1.50-5.72% with a mean of  $2.59\pm0.30\%$ . Shell length increment was found as 13.67 mm and reached to  $51.20\pm0.50$  mm. The live weight increment was found 7.91 g, and mussels reached to  $12.61\pm0.39$  g. Meat yield ranged from 17.51 to 24.25% with a mean of  $21.12\pm0.63\%$ . Cumulative mortality was higher in winter than spring and summer. Monthly mortality was found maximum with 5.2% in October. This study is the first known experiment to collect data on effect of environmental factors on mussel growth and natural mortality in lantern nets and raft system in the Black Sea. **Key Words:** growth, mortality, mussel, Black Sea.

key words. growin, mortanty, mussel, black sea.

**Özet:** 1 yaşındaki midyelerin yerleştirildiği üç adet deneysel ağ tepsi, Sinop dış liman bölgesinde bulunan sala asılmıştır. Mayıs 2005'ten Mayıs 2006'ya kadar büyüme ve ölüm oranları izlenmiştir. Ayrıca su sıcaklığı, tuzluluk, bulanıklık ve sudaki besin miktarı (toplam askıdaki madde, partikül organik madde, partikül inorganik madde ve klorofil-a) belirlenmiştir. Aylık büyüme oranı %1.50-5.72 arasında olup ortalama %2.59±0.30'dur. Kabuk boyu artışı 13.67mm olarak bulunmuş ve 51.20±0.50 mm'ye ulaşmıştır. Canlı ağırlığı artışı 7.91g bulunmuş ve 12.61±0.39 g'ma ulaşmıştır. Et verimi %17.51 ile %24.25 arsında olup, ortalama %21.12±0.63'tür. Kümülatif ölüm oranı kışın, bahar ve yaza göre daha yüksektir. Aylık ölüm oranı maksimum Ekim ayında %5.2 bulunmuştur. Bu çalışma, Karadeniz'deki sal sisteminde ve pinter ağlarda çevresel faktörlerin midyelerdeki büyüme ve ölüm oranına etkisi üzerine veri toplayan ilk çalışma olarak bilinmektedir. **Anahtar Kelimeler:** Büyüme, ölüm oranı, midye, Karadeniz.

**Rezumat.** Scoicile în vârstă de un an, din specia *Mytilus galloprovincialis* L. au fost crescute în trei viviere flotabile experimentale de tip "lampă" în largul portului Sinop. În cadrul experimentului au fost monitorizate mortalitatea și creșterea din luna mai a anului 2005 până în luna mai a anului 2006. Au fost determinate: temperatura apei, salinitatea, transparența și prezența hranei (materia particulată totală, materia particulată organică, materia particulată anorganică și Clorofila *a*). Rata de creștere specifică lunară (SGR%) s-a încadrat între 1,50 și 5,72% cu o medie de 2,59±0,30%. Creșterea în lungime constatată a scoicilor a fost de 13,67 mm și a atins 51,20±0,50 mm. Creșterea masei corporale a fost de 7,91 g, iar scoicile au atins masa corporală de 12,61±0,39 g. Partea valorificabilă, carnea, a variat între 17,51 și 24,25% cu o medie de 21,12±0,63%. Mortalitatea cumulativă a fost mai ridicată iarna, decât primăvara și vara. Din punctul de vedere al mortalității lunare, ea a atins un maxim în luna octombrie, cu o valoare de 5,2%. Acest studiu este primul experiment cunoscut cu date concrete cu privire la efectul factorilor de mediu asupra creșterii și mortalității naturale a scoicilor în viviere flotabile de tip "lampă" în Marea Neagră.

Cuvinte cheie: creștere, mortalitate, scoici, Marea Neagră.

**Introduction.** The geographic situation offers a great fisheries potential in Turkey. Yet, the performance of the sector is quite modest compared to this potential. Fishery contributes only 3% to agricultural value (Akder & Halis 2005) and as one of the four agricultural sub-sectors in Turkey, fisheries has great importance in national production

and food supply, providing raw material for the industrial sector, creating employment possibilities and high potential for export (Deniz et al 2000). Turkish aquaculture has limited species diversity. Currently only the following species are cultured commercially: rainbow trout (*Oncorhynchus mykiss*), sea bass (*Dicentrarchus labrax*), sea bream (*Sparus aurata*), blue-fin tuna (*Thunnus thynnus*) and the mediterranean mussel (*Mytilus galloprovincialis*) (Okumuş & Deniz 2007). Total aquaculture production reached 139,873 t and *M. galloprovincialis* culture is represented 1,100 t in 2007 (TUIK 2008).

There have been several scientific studies on bivalve culture in the Aegean Sea (Alpbaz et al 1991; Hindioglu et al 2001; Serdar & Lök 2005; Lök et al 2006; Lök & Acarli 2006; Lök et al 2007), Marmara Sea (Yıldız & Lök 2005ab; Yıldız et al 2005; Yıldız et al 2006) and Black Sea (Karayücel et al 2002; Karayücel et al 2003ab) but commercial activites are developing slowly and there is only one functioning mussel farm in Turkey. This farm started to produce mussel (*M. galloprovincialis*) in raft and long-line culture system in Mersin Bay (Izmir) in 2000 and it is still active with a production capacity of 1000 mt/year (Kumlu & Lök 2007).

For mussel farmers the main objective is to get a better quality of meat and a maximal growth of organisms. Sedentary bivalve molluscs are able to tolerate the wide range of water conditions which commonly occur in their natural estuarine or coastal habitats, however their growth rates and flesh conditions are strongly influenced by these fluctuations in environmental conditions. Temperature, salinity, particulate matter, food availiability, current speed and water depth have been examined in multiple- and single-locality sudies, and have been found exert varying degrees of influence upon their growth and condition (Brown & Hartwick 1988ab; Hickman et al 1991; Thorarinsdottir 1994; Pérez-Camacho et al 1995; Stirling & Okumus 1995; Fernandez-Reiriz et al 1996; Sara et al 1998). However, it is declared the close relationship between mussel growth efficiency and food availability, this indicating growth performance limits in terms of energetic potential of food available (Fréchette & Bourget 1985; Karayücel & Karayücel 2000a; Karayücel et al 2003a; Erdemir Yiğin & Tunçer 2004; Ogilvie et al 2004; Lemaire et al 2006; Ozernyurk & Zotin 2006; Strohmeier et al 2008).

The large natural river supply of phosphorus and nitrogen, essential nutrients for marine plants and algae, has always made the Black Sea very fertile (Bakan & Büyükgüngör 2000). Chlorophyll-a concentration is a measure of the amount of phytoplankton from water. Phytoplankton is the principal food source for sedentary bivalves (Saxby 2002). When looking from this point of view, the region is suitable for filter feeding organism as mussel in the light of nutrient matter. However, the chlorophyll-a content of water alone may not be sufficient to indicate site suitability for bivalve farming. Other environmental factors have been identified as major determinants in productivity of commercial bivalve growing areas in temperate and warm temperate waters throughout the world. Prospects for mussel culture are quite high due to the favorable salinity, temperature, topography, food availability, reproductive potential and socio-economic conditions in the Black Sea area. M. galloprovincialis farming can be one of the most important activities in the region. So far, the studies showed that the growth performance of cultured mussels (raft and longline culture system) was considerable high. When the obtained product amount was taken into consideration, mussel culture in this region was advised (Karayücel et al 2002; Karayücel et al 2003ab).

*M. galloprovincialis* is highly adaptable and especially tolerant of a wide range of environmental conditions. However, extremes in physical factors such as storms, temperature and dessication, and excessive deposition of silt are all known to cause mortality in mussels (Seed & Suchanek 1992). Predation is undoubtedly the single most important source of natural mortality in *M. galloprovincialis* (Karayücel & Karayücel 1999ab). However the cause of mortality may be attributed to increased metabolic stress related to spawning (Emmett et al 1987; Tremblay et al 1988). Unfortunately there is no available experiment on growth and mortality in Black Sea region. Therefore this study is the first known experiment to collect data on effect of environmental factors on mussel growth and natural mortality in lantern nets and raft system in the Black Sea.

**Material and Method.** Experiment was caried out on *M. galloprovincialis* L. in raft system, at depth of 13 m in Sinop, in the Black Sea, Turkey from May 2005 to May 2006. Mussels were stocked to the lantern nets (Figure 1) and hunged from mussels raft system to determine growth and natural mortality.




Figure 1. A - lantern net design; B - lantern net was used for experiment; C - lantern net were hanged from the raft system

**System Design.** Raft system was mainly constructed from steel, pine wood beams and iron sac (see Figure 1). For building raft system, two sac float with 3.5 mm thickness, 50x75x300 cm dimensions were used. Three steel bars (0.8x12x400 cm) were attached to the float diagonally while six pine wood beams (10x10x400 cm) were attached to steel bars by steel screws.

The raft system was moored from four sides of the raft by using concreted block and 32 mm polypropylene riser (4:1 scope). Each concreted blocks with 10 meters of 22 mm open link ground chain were connected to riser rope. Two rectangle sacs with 3.5 mm thickness were used as floats and 4 mm of angle iron welded all over corners of sacs to make the float system strong. Then two rectangle floats were combined by 2 meters galvanised pipe from the bottom of floats.

**Sampling Procedure.** One year old mussels were collected from mooring rope of Ak Fish Farm and extra large and small size mussels were removed for uniform size experimental mussels. Then experimental mussels with a mean length of  $37.54\pm0.37$  mm ( $\pm$  SE) stocked to into three lantern nets and hunged from raft system. Each lantern net contained three leave two tray (50 cm diameter) at a density of 500 mussel per tray or 1000 mussels per lantern nets. Monthly sampling was carried out and 15 mussels from each experimental tray were randomly taken during 12 months experimental period. On each sampling date, empty shells were counted and removed to determine mortality and lantern nets were brushed and cleaned of fouling organisms. Sub-samples were taken to determine monthly changes in shell length (SL), tissue weight (wet meat weight - WMW), live weight (LW), dry meat weigth (DMW) and ash-free dry meat weigth (AFDMW).

**Enviromental Parameters.** Temperature, salinity, chlorophyll-*a* (ch-*a*), seston (total particulate matter), particulate inorganic matter (PIM) and particulate organic matter (POM), were determined monthly from May 2005 to May 2006. Water samples were taken at depth of 3 m by using a Niskin bottle at the experimental site. Water temperature and salinity was measured in situ using a probe (YSI 6600). In the laboratory, triplicate water samples (3 l) were filtered onto Whatman GF/C fillters to determine chlorophyll-*a* ( $\mu$ gL<sup>-1</sup>), seston (mgL<sup>-1</sup>) and POM (mgL<sup>-1</sup>) concentration according to Stirling (1995).

**Morphological Measurements and Statistical Analyses.** Growth was estimated from changes in shell length, live weight and wet meat weight (tissue weight). Live weight (total weight of mussel) was measured by weighing live animals and wet meat weight obtained by weighing the meat after dissecting the mussels and bloted extra water with a

tissue paper. Shell length (maximum anterior-posterior axis) was measured to the nearest 0.1 mm with a caliper (Seed 1968). At the end of the experiment, mussels from three ropes were counted and the number of mussels per meter of rope calculated for production. Production was estimated according to the Rivonker et al (1993). Meat yield was calculated by dividing the wet meat weight to live weight of mussel. Monthly specific growth rate (SGR %) were found from following formulate by using:

 $(SGR \%) = 100[(InL_2-L_1) / (T_2-T_1)],$ 

where  $L_1$  and  $L_2$  are the mean shell lengths at times  $T_1$  and  $T_2$  ( $T_2$ - $T_1$  was an average 30 days) (Chatterji et al 1984).

Cumulative mortality calculation was determined using from following formulate by using:

Cumulative mortality  $(\%)=100(N_t/N_0)$ ,

where  $N_t$  is the number of empty shells mussels removed from the lantern after t time and  $N_0$  is the number of mussels at the beginning.

A correlation matrix was used to determine the relationships between the environmental and growth parameters. Statistical analyses were carried out using MINITAB 13.1 software.

## Results

**Environmental parameters.** The temperature ranged from 7.5°C to 25.05°C with a mean of 14.90±1.70°C. Salinity ranged from 16.80 to 17.97 ‰ with a mean of 17.59±0.10‰ and there was not clear seasonal pattern. Chlorophyll-*a* peaked in March (16.30  $\mu$ gL<sup>-1</sup>) as a result of spring algal bloom and decreased to the lowest value in January (0.53  $\mu$ gL<sup>-1</sup>), with a mean of 3.07±1.18  $\mu$ gL<sup>-1</sup>. Seasonal chlorophyll-*a* concentration was significantly different (p<0.05) and in general higher in spring and lower in winter. POM ranged 1.58 to 4 mgL<sup>-1</sup> with a mean of 2.42±0.17 mgL<sup>-1</sup> while seston ranged from 5.45 to 6.92 mgL<sup>-1</sup>, with a mean of 6.21±0.12 mgL<sup>-1</sup> (Figure 2 and Figure 3). There was a positive correlation between chlorophyll-*a* and POM (p<0.05). Salinity and temperature did not significantly correlate with chlorophyll-*a*, POM and seston (p>0.05). When chlorophyll-*a* and seston reached maximum values in March, the temperature but the other environmental parameters did not show any clear seasonal pattern.

**Growth Rate and Mortality.** At the end of twelve months, shell length increment was occured as 13.67 mm and reached to  $51.20\pm0.50$  mm. About 54.06% of total shell length growth was occured from May to October (Table 1). The growth rate was the lowest on January. The highest values of SGR were obtained in the first three months when the mussels were younger and availability of food was higher. The monthly specific growth rate (SGR %) ranged 1.50-5.72% with a mean of  $2.59\pm0.30\%$  (Figure 4). The live weight increasement was found 7.91 g and reached to  $12.61\pm0.39$  g. Live weight and shell length correlated with POM (p<0.05). At the end of the experiment, the mean wet meat weight (tissue weight) was  $1.93\pm0.16$  g and the shell weight was  $3.46\pm0.27$  g. Meat yield ranged from 17.51 to 24.25% with a mean of  $21.12\pm0.63\%$ . The shell length increment positively correlated with live weight (p<0.05).

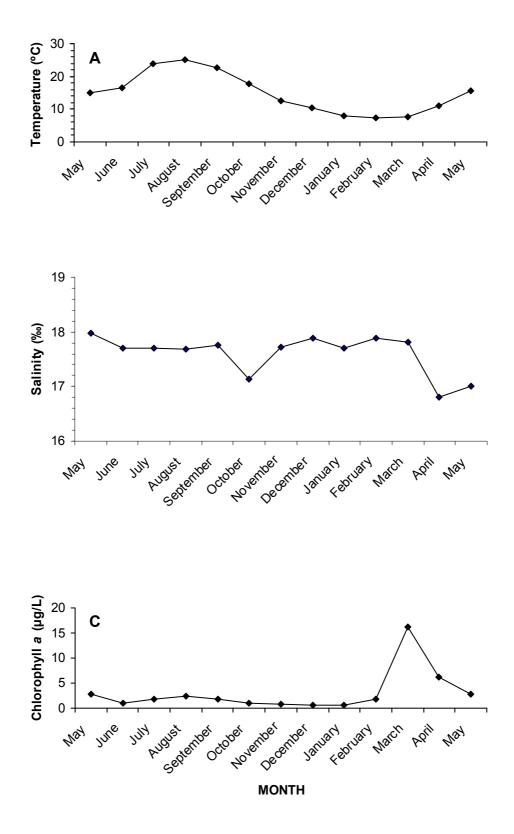
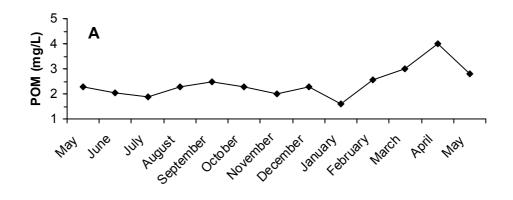
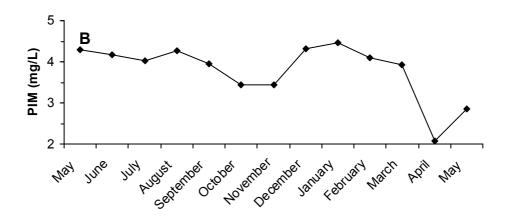


Figure 2. Monthly distribution of mean temperature (A), salinity (B) and chlorophyll-a (C)





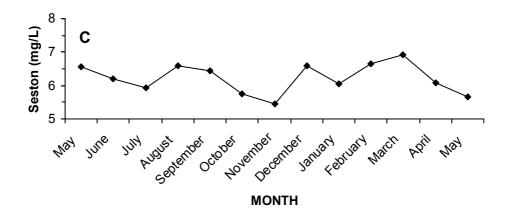


Figure 3. Monthly distribution of mean particulate organic matter (A), particulate inorganic matter (B) and seston (C)

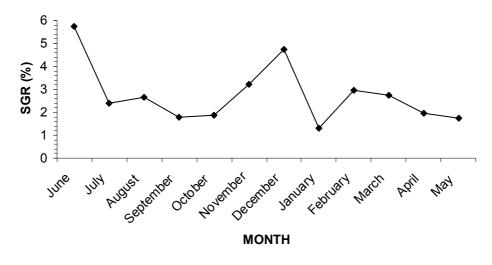


Figure 4. Monthly distribution of specific growth rate (SGR)

Table 1

The main parameters	observed in <i>i</i>	M. galloprovincialis	for the present study
		<u> </u>	

Parameters		Value	
	Initial	37.53±0.37	
Length (mm)	Final	$51.20 \pm 0.50$	
	Increment	13.67	
LW (g)	Initial	4.70±0.14	
	Final	12.61±0.37	
	Increment	7.91	
WMW (g)	Initial	1.51±0.21	
	Final	2.51±0.02	
	Increment	1	
DMW (g)	Initial	0.26±0.03	
	Final	0.42±0.003	
	Increment	0.16	
AFDMW (g)	Initial	$0.09 \pm 0.01$	
	Final	$0.16 \pm 0.001$	
	Increment	0.07	

Monthly mortality was found maximum with 5.2% in October (see below Figure 5).

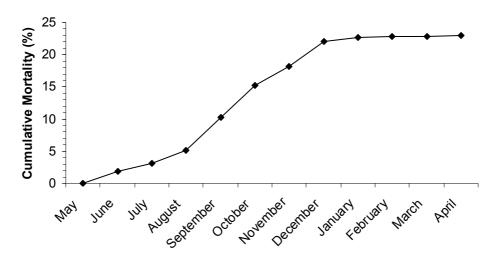


Figure 5. Distribution of mean cumulative mortality (%)

**Discussion.** One of the most important factors affecting the growth rate is temperature. When temperature is above 10°C and food is available, growth rate is high (Bayne et al 1976). Also, the studies showed that number of environmental factors including water temperature, quantity and quality of food principally affects growth in marine bivalves, but phytoplankton availability is the most important factor (Seed 1976; Jones & Iwama 1991; Karayücel & Karayücel 1999ab; Manoj Nair & Appukuttan 2003; Ren & Ross 2005). The present study showed that when the temperature was below 10°C (in March) chlorophyll-a reached the highest value (16.3  $\mu$ gL<sup>-1</sup>). POM reached the maximum  $(4.00\pm0.29 \text{ mgL}^{-1})$  in April and positively correlated with chlorophyll-a (P<0.05). When the seston was lower, the increase in shell length and live weight were lower, too. However, when the POM and chlorophyll-a were higher in the spring and summer, the increasement of live weight and shell length were higher, too. POM was positively correlated with shell length and live weigth (P<0.05). Chlorophyll-a and POM had higher values compared with those of other highly productive areas for bivalve culture and had a significant correlation with the seston (Stirling & Okumus 1994; Stirling & Okumus 1995; Sarà et al 1998; Lök et al 2007).

In the present study, when mussels were younger, the highest SGR was obtained during spring and summer due to high temperature and food availability. The lowest SGR (1.50%) in January and the highest SGR (5.72%) in June was obtained. Some authors (Karayücel & Karayücel 2001; Karayücel et al 2002; Lauzon-Guay et al 2005; Lök et al 2007) declared similar findings. Growth rate was slower at older mussels (Seed 1969; Lauzon-Guay et al 2005; Lök et al 2007). Almada-Villela et al (1982) and Blanchard & Feder (2000) indicated that growth in mussels (*Mytilus* spp.) was rapid during the spring and summer (at temperatures of 10-20°C) and slow or absent during the colder months (at temperatures below 5°C) in temperate waters. Karayücel et al (2003b) reported that the SGR was lower during the winter due to the low availability of food but it resumed in March and continued through the spring and summer in Sinop, in the Black Sea. Other studies have shown that food availability and quality were the main determinants of growth rate in mussels (Ceccherelli & Rossi 1984; Page & Hubbard 1987; Frechette & Bourget 1987; Mohlenberg & Riisgård 1979; Ogilvie et al 2004; Lök et al 2007; Lemaire et al 2006). These findings are similar with the results discussed in present study.

In general, natural mortality in mussel populations results from an interaction of many biological and physical factors (Dare 1976). Yanick et al 2003 declared that increased metabolic stress in mussels has been correlated with mortality of mussels. In this study, increase in natural cumulative mortality that was monitored may be attributed to increased metabolic stress related to spawning in October. Increased metabolic stress in mussels has been correlated with reduced food quality in winter and resulted with higher mortality. The cumulative mortality was significantly correlated with dry meat weight (p<0.05). Also cumulative mortality was higher in winter than spring and summer. The combined effects of reduced feeding rate, low temperature and increased gamete production may be responsible for mortality. The mortality rate was higher in younger mussels than in older ones (Karayücel & Karayücel 2000b). This finding was similar with ours that lower mortality was obtained in older mussels.

## References

- Akder A., Halis I., 2005 Agriculture, fishery, food and sustainable rural development in the Mediterranean region. Annual report, Turkey, Agri. Med., Middle East Technical University, pp.1-29.
- Almada-Villela P. C., Davenport J., Gruiydd L. D., 1982 The effects of temperature on the shell growth of young *Mytilus edulis* L., J Exp Mar Biol Ecol 59:275-288.
- Alpbaz A. G., Özden O., Temelli B., Hindioğlu (Lök) A., 1991 An investigation on Japanese oyster (*Crassostrea gigas*) rearing possibilities in Turkey. J Fish Aquat Sci 8(31-32):194-201.
- Bayne B. L., Widdows J., Thompson R. J., 1976 Physiology. In: Bayne I. B. L., (Ed.), Marine Mussels: Their Ecology and Physiology, Cambridge University Press, Cambridge, pp. 122-159.
- Bakan G., Büyükgüngör H., 2000 The Black Sea. Mar Poll Bull 41:24-43.
- Blanchard A., Feder H. M., 2000 Shell growth of *Mytilus trossulus* Gould, 1850, in PortValdex, Alaska. Veliger 43:34-42.
- Brown J. R., Hartwick E. B.,1988a Influences of temperature, salinity and available food upon suspended culture of the Pacific oyster, *Crassostrea gigas* I. Absolute and allometric growth. Aquaculture 70:231-251.
- Brown J. R., Hartwick E. B., 1988b Influences of temperature, salinity and available food upon suspended culture of the Pacific oyster, *Crassostrea gigas* II. Condition index and survival. Aquaculture 70:253-267.
- Ceccherelli V. U., Rossi R., 1984 Settlement, growth and production of the mussel *Mytilus galloprovincialis*. Mar Ecol Prog Ser 16:173–184.
- Chatterji A., Ansari Z. A., Ingole B. S., Parulekar A. H., 1984 Growth of the green mussel, *Perna viridis* L., in a sea water circulating system. Aquaculture 40:47-50.
- Dare P. J., 1976 Settlement, Growth and Production of the Mussels, *Mytilus edulis* (L.), in Morecambe Bay, England. Fish. Invest., London Series II, 28 (1). Her Majestry's Stationery Office, London, pp. 25.
- Deniz H., Korkut A. Y., Tekelioglu N., 2000 Development of Turkish marine aquaculture sector. In: Muir J., Basurco B. (eds). Mediterranean Offshore Mariculture. Ciheam-Iamz, Zaragoza, pp. 71-77.
- Emmet B., Thompson K., Popham J. D., 1987 The reproductive and energy storage cycles of two populations of *Mytilus edulis* (Linne) from British Columbia. J Shellfish Res 6: 29-36.
- Erdemir Yiğin C. Ç., Tunçer S., 2004 A comparative study on growth rates of mussels, *Mytilus galloprovincialis* Lamarck, 1819 and *Modiolus barbatus* Linnaeus, 1758, in Dardanelles. Pak J Biol Sci 10:1695-1698.
- Fernandez-Reiriz M. J., Labarta U., Babarro J. M. F., 1996 Comparative allometries in growth and chemical composition of mussel (*Mytilus galloprovincialis* Lmk) cultured in two zones in the Ria Sada (Galacia, NW Spain). J Shellfish Res 15:349-353.
- Fréchette M., Bourget E., 1985 Food limitated growth of *Mytilus edulis* (L.) in relation to benthic boundry layer. Can J Anim Sci 42(1):166-1170.
- Hickman R. W., Waite R. P., Illingworth J., Meredyth-Young J. L., Payne G., 1991 The relationship between farmed mussels, *Perna canaliculus*, and available food in Pelorus-Kenepuru Sound, New Zealand. Aquaculture 99:49-68.
- Hindioglu (Lök) A., Köse A., Serdar S., 2001 The effects of different phytoplankton species on the growth and survival rate of juvenil mussels (*Mytilus galloprovincialis* Lamarck, 1819). Turk J Vet Anim Sci 25(1):39-44.

- Jones T. O., Iwama G. K., 1991 Polyculture of the Pacific oyster, *Crossostrea gigas* (Thunberg), with chinook salmon, *Oncorhynchus tshawytscha*. Aquaculture 92:313-322.
- Karayücel S., Karayücel İ., 1999a Growth and mortality of mussels (*Mytilus edulis* L.) reared in lantern nets in Loch Kishorn, Scotland. Tr J Vet Anim Sci 23:397–402.
- Karayücel S., Karayücel İ., 1999b Growth, production and biomass in raft cultivated blue mussels (*Mytilus edulis* L.) in two Scottish Sea lochs. Isr J Aquacult-Bamidgeh 51(1):65-73.
- Karayücel S., Karayücel İ., 2000a İnfluence of environmental factors on condition index and biochemical composition in index and biochemical composition in *Mytilus edulis* L. in cultivated-raft system, in two Scottidh lochs. Turk J Mar Sci 3(3):149-166.
- Karayücel S., Karayücel İ., 2000b The effect of environmental factors, depth and position on the growth and mortality of raft-cultured blue mussels (*Mytilus edulis* L.). Aquacult Res 31:893-899.
- Karayücel S., Karayücel İ., 2001 Spat collection, growth and associated problems in mussel (*Mytilus edulis*, L.) in two Scottish sea lochs. Turkish J Mar Sci 7:195-205.
- Karayücel S., Erdem M., Uyan O., Saygun S., Karayücel İ., 2002 Spat settlement and growth on long-line culture system of the mussel, *Mytilus galloprovincialis,* in the Southern Black Sea. Isr J Aquacult-Bamidgeh 54(4):163-172.
- Karayücel S., Kaya Y., Karayücel İ. 2003a Effect of environmental factors on biochemical composition and condition index in the Mediterranean mussel (*Mytilus galloprovincialis* Lamarck, 1819) in the Sinop Region. Turk Vet Anim Sci 27:1391-1396.
- Karayücel S., Karayücel İ., Erdem M., Saygun S., Uyan O., 2003b Growth and production in long-line cultivated Mediterranean mussel (*Mytilus galloprovincialis*) in Sinop, Black Sea. Isr J Aquacult-Bamidgeh 55(3):169-178.
- Kumlu M., Lök A., 2007 Crustacean and shellfish production. In: Marine Aquaculture in Turkey. Candan A., Karatas S., Kucuktas H., Okumus İ. (eds.). pp 71-77. Turkish Marine Research Foundation Publishing, İstanbul, Turkey.
- Lauzon-Guay J. S., Dionne M., Barbeau M. A., Hamilton D. J., 2005 Efects of seed size and density on growth, tissue to shell ratio and survival of cultivated mussels (*Mytilus edulis*) in Prince Edward Island, Canada. Aquaculture 249:265-274.
- Lemaire N., Pelerin J., Fournier M., Girault L., Tamigneaux E., Cartier S., Pelletier E., 2006 Seasonal variations of physiological parameters in the blue mussel *Mytilus spp*. from farm sites of eastern Quebec. Aquaculture 261:729–751.
- Lök A., Acarlı S., Serdar S., Köse A., Goulletquer P., 2006 Growth and survival rate of bearded horse mussel (*Modiolus barbatus* Linné, 1758) in Mersin Bay (Izmir, Turkey). Isr J Aquacult-Bamidgeh 58(1):55-61.
- Lök A., Acarlı S., 2006 Preliminary settlement studies of flat oyster (*Ostrea edulis*, L.) on oyster and mussel shell collectors in Karantina Island (Turkey). Isr J Aquacult-Bamidgeh 58(2):105-115.
- Lök A., Acarlı S., Serdar S., Köse A., Yıldız H., 2007 Growth and mortality of Mediterranean mussel *Mytilus galloprovincialis* Lam., 1819, in relation to size on longline in Mersin Bay, Izmir (Turkey – Aegean Sea). Aquacult Res 38:819-826.
- longline in Mersin Bay, Izmir (Turkey Aegean Sea). Aquacult Res 38:819-826. Manoj Nair R., Appukuttan K. K., 2003 Effect of temperature on the development, growth, survival and settlement of green mussel *Perna viridis* (Linnaeus, 1758). Aquacult Res 34:1037-1045.
- Mohlenberg F., Riisgård H. U., 1979 Effiency of particle retention in 13 species of suspension feeding bivalves. Ophelia 17:239-246.
- Ogilvie S. C., Fox S. P., Alex H. R., James M. R., Schiel D. R., 2004 Growth of cultured mussels (*Perna canaliculus* Gmelin, 1791) at a deep-water chlorophyll maximum layer. Aquacult Res 35:1253-1260.
- Okumuş İ., Deniz H., 2007 Past, present and future of the marine aquaculture. In: Marine Aquaculture in Turkey. Candan A., Karatas S., Kucuktas H., Okumus İ. (eds.). pp 71-77. Turkish Marine Research Foundation Publishing, İstanbul, Turkey.
- Ozernyurk N. D., Zotin A. A., 2006 Comparative analysis of growth of edible mussel *Mytilus edulis* from different White Sea Regions. Biology Bulletin 33:149-152.

- Page H. M., Hubbard D. M., 1987 Temporal spatial patterns of growth in mussels *Mytilus edulis* on an offshore platform: relationships to water temperature and food availabity. J Exp Mar Bio Ecol 111:159-179.
- Pérez Camacho A., Labarta U., Beiras R., 1995 Growth of mussels (*Mytilus edulis galloprovincialis*) on cultivation rafts: influence of seed source, cultivation site and phytoplankton availability. Aquacult 138:349-362.
- Ren J. S., Ross A. H., 2005 Environmental influence on mussel growth: A dynamic energy budget model and its application to the greenshell mussel *Perna canaliculus*, Ecol Model 189:347–362.
- Rivonker C. U., Ansari Z. A., Perulekar A. H., 1993 Cultivation of green mussel, *Perna viridis* L., on a floating raft in an estuary along the west coast of India. Aquaculture 112:47-56.
- Sara G., Manganaro A., Cortese G., Pusceddu A., Mazzola A., 1998 The relationship between food availaility and growth in *Mytilus galloprovincialis* in the open (Southern Mediterranean). Aquacult 167:1-15.
- Saxby S. A., 2002 A review of food availability, sea water characteristics and bivalve growth performance at coastal culture sites in temperate and warm temperate regions of the world. Fisheries Research Report, No.132, Department of Fisheries. Government of Western Australia. ISSN 1035-4549,1-41P.
- Seed R., 1968 Factors influencing shell shape in mussel *Mytilus edulis*. J Mar Biol Assoc UK 48:561–584.
- Seed R., 1969 The ecology of *Mytilus edulis* L. (Lamellibranchiata) on exposed rock shores. Growth and mortality. Ecologia 3:317-350.
- Seed R., 1976 Ecology of marine mussels. In: B. L. Bayne (ed.), Marine mussels: their ecology and physiology. Cambridge University Press, London, pp. 13-65.
- Seed R., Suchanek T. H., 1992 Population and community ecology of *Mytilus*. In: Gosling E.M. (ed). The Mussel *Mytilus*: Ecology, Physiology, Genetic and Culture. Elsevier Sci. Pub., Amsterdam, pp. 87-169.
- Serdar S., Lök A., 2005 Seasonal variations on of gonadal development of carpet shell clam (*Tapes decussatus* L. 1758) collected from Çakalburnu Lagoon. J Fish Aquat Sci 22(3-4):389-397.
- Stirling H. P., Okumus I., 1994 Growth, mortality and shell morphology of cultivated mussel (*Mytilus edulis*) stock cross-planted between two Scottish sea lochs. Mar Biol 119:115-123.
- Stirling H. P., Okumus İ., 1995 Growth and production of mussels (*Mytilus edulis,* L.) suspended at salmon cages and shellfish farms in two Scottish sea lochs. Aquaculture 134:193-210.
- Strohmeier T., Duinker A., Strand Ø., Aure J., 2008 Temporal and spatial variation in food availability and meat ratio in a longline mussel farm (*Mytilus edulis*), Aquaculture 276(1-4):83-90. doi: 10.1016/j.aquaculture.2008.01.043
- Thorarinsdottir G. G., 1994 The Iceland scallop *Chlamys islandica* (O. F. Mueller), in Breidafjoerdur, West Iceland. 3. Growth in suspended culture. Aquaculture 120:295-303.
- Tremblay R., Myrand B., Guderley H., 1988 Temporal variation of lysosomal capacities in relation to susceptibility of mussels, *Mytilus edulis*, to summer mortality. Mar Biol 132:641-649.
- TUIK, 2008 Turkish Statistic Department, Fishery Statistic, 2008.11.18. www.tuik.gov.tr
- Yanick J. F., Heath J. W., Heath D. D., 2003 Survival and growth of local and transplanted blue mussels (*Mytilus trossulus*, Lamark). Aquacult Res 34:869-875.
- Yıldız H., Palaz M., Bulut M., 2006 Condition indices of Mediterranean mussel (*Mytilus galloprovincialis* L., 1819) growing on suspended ropes in Dardanels. J Food Technol 4(3):221-224.
- Yıldız H., Lök A., 2005a Growth and survival rates of different size of classes of black mussel (*Mytilus galloprovincialis* Lamarck, 1819) at two culture system in Dardanelles. J Fish Aquat Sci 22(1-2):52-62.
- Yıldız H., Lök A., 2005b Meat yield of mussel (*Mytilus galloprovincialis* Lamarck, 1819) in different size groups in Kilya Bay Dardanelles. J Fish Aquat Sci 22(1-2):63-66.

Yıldız H., Lök A., Serdar S., Acarlı S., Köse A., 2005 Mussel (*Mytilus galloprovincialis* Lamarck, 1819) spat settlement and growth performance on artifical collectors in Dardanelles. J Fish Aquat Sci 22(3-4):257-261.

Received: 15 February 2009. Accepted: 07 April 2009. Published online: 08 April 2009.

Authors:

Meryem Yesim Celik, Department of Aquaculture, Faculty of Fisheries, University of Sinop, Turkey, e-mail: yesimcelik@yahoo.com

Sedat Karayücel, Department of Aquaculture, Faculty of Fisheries, University of Sinop, Turkey, e-mail: karayucels@hotmail.com

İsmihan Karayücel, Department of Aquaculture, Faculty of Fisheries, University of Sinop, Turkey, e-mail: ismihank@hotmail.com How to cite this article:

Celik M. Y., Karayücel S., Karayücel İ., 2009 Effects of environmental factors on growth and mortality of raft cultivated mussel (*Mytilus galloprovincialis* L.) cultivated in lantern nets in Black Sea. AACL Bioflux 2(2):97-108.

Printed version: ISSN 1844-8143

Online version: ISSN 1844-9166 available at: http://www.bioflux.com.ro/docs/2009.2.97-108.pdf

Submitted and accepted also in the official programme of International Symposium ACVAPEDIA 2009.